



# Gain qualitative insights in minutes instead of weeks

Complete research projects lightning-fast with OpenAl. ATLAS.ti removes the headache from qualitative data analysis and lets the software do the heavy lifting. Analyze what you want, the way you want.

atlasti.com

Best-Rated Qualitative Data Analysis Software











### A smarter way to better research insights

Access to all versions with any license:












### Import and organize your data

ATLAS.ti is the only QDA software that provides all-in-one access to desktop versions for Windows and Mac as well as a Web version, regardless of the license (semester, student, single-user, multi-user or campus license)\*. Our mobile apps for field research on Android and iPad are available for unlimited use in addition to every license at no extra cost.



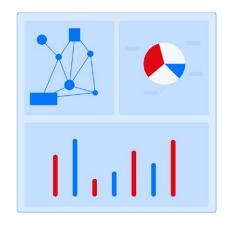
### Analyze and refine your data

Anyone can take control of their qualitative analysis without prior knowledge: edit content, refine, and structure your data the way you need. Simply use codes to tag qualitative insights, and embrace automatic AI features AI plus team collaboration for lightning-speed outcomes.



#### Visualize and share your insights

Let your data speak and get a deep understanding of the meaning behind your research findings. With ATLAS.ti, you can share your insights through clear visualizations that turn dull numbers into eye-opening results – presenting your conclusions with confidence.





## ATLAS.ti & OpenAI: Swift, In-depth Insights in Minutes

Elevate your research with our OpenAlenhanced software for up to 10X efficiency. Bypass manual tasks with automatic Al Coding, Al Summaries, and Al Code Suggestions – for improved and faster outcomes.

- Reduce data analysis time by up to 90% with OpenAl's power
- Boost result accuracy with cutting-edge ChatGPT technology
- Save valuable time with various automated research tools

### All Tools & Features in One Package, No Extra Costs

Get a complete toolset without additional costs. With ATLAS.ti, you don't need to pay extra to unlock new tools or additional analysis options. Our unbeatable priceperformance ratio outshines competitors – see for yourself.

- Full access to all research tools and analytical capabilities
- Enjoy free software updates, irrespective of your license
- Harness ATLAS.ti's full potential without extra charges





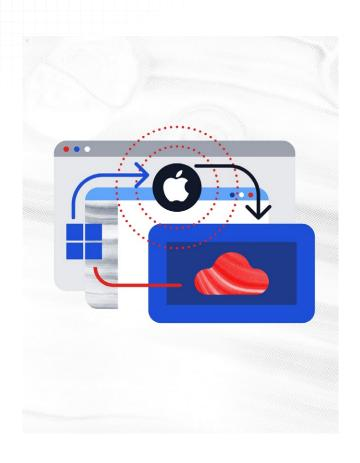












### Access All Platforms: Windows, MacOS & Web


Secure instant access to our native desktop apps for Mac and Windows, plus our Web version with every license. Perfect for students, individuals, teams, or institutions – pick the version that fits you.

- Utilize ATLAS.ti licenses for both Windows and Mac, plus Web
- Access our Web version from any browser, anywhere
- Bonus: Lightweight mobile apps for Android and iOS

### ATLAS.ti Web: Team Collaboration in Real-Time

Seamlessly collaborate and synchronize projects across teams and departments. See team member assignments at a glance. Pool resources, distribute tasks, and speed up data analysis.

- Ensure smooth collaboration across teams
- Quickly invite members and boost project efficiency
- Get real-time updates for instant visibility





### My ATLAS.ti: Flexible User & License Management

Our ATLAS.ti licensing model is flexible and allows you to utilize your ATLAS. ti licenses effectively. Leverage the adaptability of our "per-seat licensing" model. Only active ATLAS.ti users at a time occupy a seat, ensuring efficient use of licenses.

- Share multi-user licenses effortlessly among unlimited users
- Perfect for large organizations: BYOD and start without a dedicated license server
- Seats free up instantly for concurrent use when a user logs off

## ATLAS.ti Support: 24/5 Expert Assistance & Training

With ATLAS.ti, you can count on free worldwide support – 24 hours a day, five days a week. We will do everything to help you succeed with your analysis projects.

- Reach out anytime via live chat, phone, or email
- Master ATLAS.ti through free weekly webinars and training
- Dive into techniques, video tutorials, and expert advice in our ATLAS.ti Community and Research Hub







### ATLAS.ti Desktop for Windows & Mac

### The #1 software for qualitative data analysis

From OpenAl-powered Al features to comprehensive multi-media analysis and state-of-the-art visualization – ATLAS.ti Desktop empowers your entire research workflow on Windows and macOS.

Make sense of research data rapidly. ATLAS.ti streamlines qualitative analysis through intuitive tools to annotate, code, and visualize connections in your material. The interactive margin area keeps key insights handy for incorporating into reports. Share projects seamlessly between Windows, Mac, and the Web version.









### Supported Data Types and Import

Text, PDF, audio, video, image, and geodata documents can be easily analyzed with ATLAS.ti. You can also import data from reference management software such as Endnote, Zotero, and Mendeley, as well as data from Twitter, Evernote, and surveys.





















Text

PDF

Audio

Video

Images

Geodata

Endnote

Twitter

Evernote

Excel

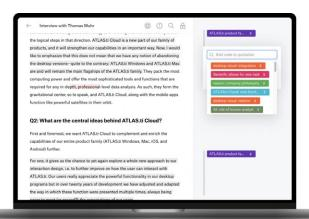
### ATLAS.ti Web for Browsers

### The easiest way to uncover qualitative insights

Qualitative analysis doesn't need to be difficult. With ATLAS.ti Web for browsers, you can turn your data into actionable findings in no time – powered by OpenAl's GPT technology. It's easy to use, collaborative, and powerful.

Get started right away without installations. Unlock insights anywhere through the convenience of your browser. ATLAS.ti Web simplifies team collaboration through real-time capabilities. Easily invite colleagues to your project and code together live.





### Your privacy & security is our priority







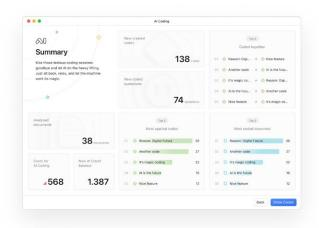


### OpenAl-powered tools that amplify your analysis

#### AI Coding

### ACHIEVE RESULTS FASTER THAN WITH OTHER SOFTWARE

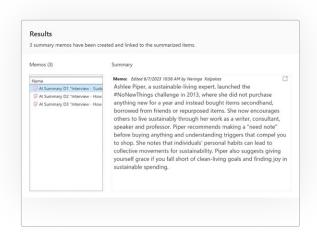
With AI Coding, we provide AI assistance that automatically performs open and descriptive coding for your text material, saving you enormous amounts of time and energy. This way, you can focus on the important things – analysis and interpretation.



#### AI Summaries

### TURN YOUR RESEARCH DATA INTO SUMMARIZED INSIGHTS

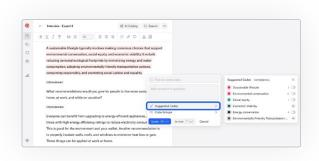
Al Summaries give you a concise snapshot of your data, enabling you to grasp the main points swiftly and efficiently. Managing large documents and code sets becomes a breeze – maximizing your research efficiency.



#### AI Code Suggestions

#### MAKE CODING MORE INTUITIVE AND INSIGHTFUL

Dive deeper into your qualitative data and save time with this Al feature for our Web version that offers you Al-driven code suggestions as you code. Streamline your workflow and explore your data from new perspectives.



### Who uses ATLAS.ti

ATLAS.ti empowers its clients with cutting-edge research tools across all sectors and fields. You will find ATLAS.ti users at many fine universities, research institutions, and corporations.

#### **SELECTED UNIVERSITIES**

















#### **SELECTED COMPANIES**

















#### **SELECTED RESEARCH INSTITUTIONS**

















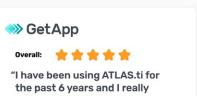


### What our customers have to say









"I have been using ATLAS.ti for the past 6 years and I really enjoyed it than any other qualitative analysis software I have ever used."

Victor I. Consultant Research

**▼** Capterra

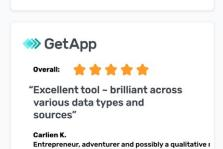
Overall: 🛊 🛊 🛊 🛊

"I like that you can upload

videos and images making it












Rodrigo A.

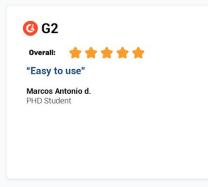
Especialista de Planejamento Institutional

Melissa B.
Graduate teaching assistant
Higher Education









### Unlock deeper insights with ATLAS.ti

With cutting-edge Al tools, intuitive collaboration features, and access across platforms, ATLAS.ti aims to revolutionize the way you gain qualitative insights.

Trusted by over 500,000 users and leading organizations globally, ATLAS.ti can help you discover qualitative insights efficiently and present your findings with impact.

Take the first step towards elevated analysis by getting in touch with us today.

#### Contact Us



atlasti.com



sales@atlasti.com



linkedin.com/company/atlas-ti



facebook.com/ATLAS.ti



youtube.com/@ATLAS.ti\_QDAsoftware

#### Next Steps

- · Visit our website to learn more
- Sign up for a free trial and free training
- Contact sales for individual pricing details
- Follow us on social media for updates

We look forward to partnering with you in your research journey with ATLAS.ti.

